



Olsen Boilers CHB-100/130 - Submittal

Engineer:
Project Name:
Project Location:
Contractor:

APPLICATION:

Modulating Gas fired water heating boiler for indoor installation. Approved for closet or alcove installations. For use with natural or liquefied petroleum (LP/Propane) fuel gases, LP conversion kits available as option. Wall mounted – optional floor stand available. All boilers are factory assembled with controls and wiring and test fired to ensure dependable performance. Boiler shall be certified for Category I and Category III applications.

CERTIFICATION AND APPROVALS:

Copper tube heat exchanger is manufactured and tested in accordance with American Society of Mechanical Engineers (ASME) and certified by Canadian Standards Association (CSA). Copper tube heat exchanger is tested for maximum allowable working pressure of 43.5 psig in accordance with ASME boiler and pressure vessel code, section IV, rules for construction of heating boilers. A 30 psig safety relief valve is shipped standard.

BOILERS INCLUDE:

- Wall mount bracket
- Boiler has separate dedicated supply & return water connections to supply hot water directly to an Indirect tank.
- Boiler is equipped with an automatic 3 way diverting valve to allow Domestic Hot Water Priority operation.
- Boiler includes an internal pressure activated bypass loop to eliminate the need for primary secondary piping and includes an internal factory installed and wired circulator pump.
- Digital Boiler Control:
 - ► Control system is PCB integral controller with LCD digital display that includes graphical interface.
 - ► Control senses supply water temperature and adjusts the boiler firing rate to deliver amount of heat needed.
 - ► Control can sense and display supply water temperature and indicate by icon when boiler is in central heating or domestic water mode.
 - ▶ Control can accept a wired Outdoor Air sensor and has field selectable reset curves
 - ► Control continuously monitors boiler during operation and standby modes. Control receives input data from dual temperature sensor, air pressure transducer, and outdoor air temperature sensors (when used) to adjust modulation rate accordingly.
 - ► Control can power and accept input from field supplied LWCO device.





- Boiler Combustion System:
 - ▶ The Gas valve is a modulating valve capable of firing from 100% input firing rate to 33% input firing rate.
 - ▶ Induced draft blower is variable speed. PCB uses air pressure transducer to vary blower speed.
 - ▶ Burners and manifold shall be constructed of stainless steel.
 - ▶ Ignition system shall be direct spark single rod flame sensing
- Primary Heat Exchanger:
 - ▶ Boiler's primary heat exchanger is constructed of copper tube with copper fins, stainless steel support plates and is covered with a high temperature protective coating.
- Electrical:
 - ▶ 120 volts AC, 60 Hertz, 1-phase; less than 12 amps.
 - ► Factory wired 6-foot appliance cord with male plug end.
 - ► Low voltage terminal strip for Thermostat, and optional Outdoor Air Sensor, DHW Indirect tank sensor and LWCO
- Optional Equipment:
 - ► Floor mounting stand
 - Outdoor Air Sensor
 - ▶ Direct Vent Termination Kit
 - ▶ LP Conversion kit
 - ▶ DHW Sensor kit for Indirect tank





SEA LEVEL RATINGS NATURAL AND PROPANE GASES

Size	Boiler Input Rate (MBH) ⁽¹⁾		Heating Capacity	Net AHRI Rating, Water	AFUE ⁽²⁾	
	Maximum	Minimum	(MBH) ⁽¹⁾⁽²⁾	(MBH) ⁽¹⁾⁽³⁾		
CHB-100	100	31.5	85	73.0	85.0	
CHB-130	130	43.5	110	96.0	85.0	

^{(1) 1000} Btu/hr (British Thermal Units Per Hour)

- Constructed and hydrostatically tested for maximum allowable working pressure of 43.5 psig (pounds per square inch gauge) (.30MPa) in accordance with ASME Boiler and Pressure Vessel Code, Section IV, Rules for Construction of Heating Boilers.
- USA Input rates are derated 4% for each 1000 ft (300m) above sea level, beyond 2000 ft. (600m).
- CANADA Ratings above used for elevations up to 200 ft (600m) above sea level.
 - For elevations between 2000 ft (600m) and 4500 ft (1350m), derate 10% using high altitude kit.
 - Contact Provincial authority having jurisdiction for installations above 4500 feet (1350m) above sea level.



⁽²⁾ Heating Capacity and AFUE (Annual Fuel Utilization Efficiency) are based on DOE (Department of Energy) test procedures.
(3) Net AHRI Ratings based on piping and pickup allowance of 1.15. Contact Technical Support before selecting boiler for installations having unusual piping and pickup requirements, such as intermittent system operation, extensive piping systems, etc.

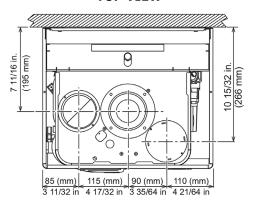


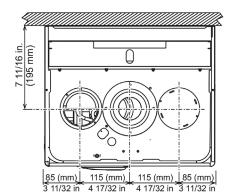
Overall Dimensions

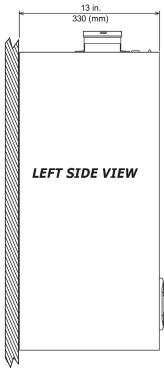
CHB-100

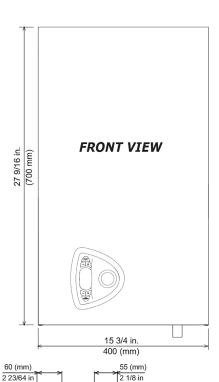
TOP VIEW

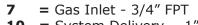
CHB-130 TOP VIEW









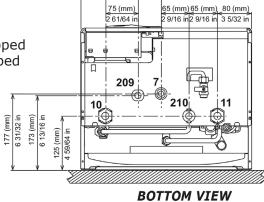


10 = System Delivery - 1" MPT

11 = System Return - 1" MPT

*209 = Hot Water Tank Delivery - 3/4" Capped *210 = Hot Water Tank Return - 3/4" Capped

* BSPT To NPT Adapters Included



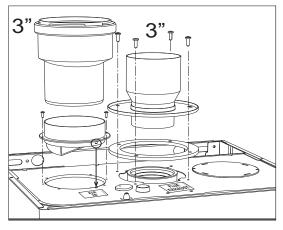
75 (mm)



Boiler Clearances			
Dimension	Combustible Materials (1)	Service(1)(2)	
Top (A)	16" (41cm)	12" (30cm)	
Left Side (B)	0" (0 cm)	1" (3 cm)	
Right Side (C)	0" (0 cm)	1" (3 cm)	
Front (D)	0" (0 cm)	1" 3 cm)	
Back (E)	0" (0 cm)	0" (0 cm)	
Bottom (F)	0" (0 cm)	4" (12 cm)	
Combustion Air/ piping	0" (0 cm)	3/8" (1 cm)	
Vent piping	6" (15 cm)	6" (15 cm)	

⁽¹⁾ Required distances measured from boiler jacket.

⁽²⁾ Service, proper operation clearance recommendation.



Horizontal Venting requires field supplied appliance adapter for the boiler flue outlet. Boiler is provided with a 3" vent connection, 3" x 4" increaser must be field sourced for chimney application. This does not mean that the connection to the chimney will always be 4".

Combustion Air and Vent Pipe Fittings Category I (Chimney Vent)				
Item	Material	Standards		
Vent Pipe & Fittings	Type B Vent	UL 441, ULC S605		
	Masonry Chimney - must conform to proper sizing and materials	National Fuel Gas Code, ANSI Z223.1/NFPA 54		
Combustion Air	Stainelss Steel, PVC, CPVC, PP	ANSI/ASTM D2564, ANSI/ ASTM F493, UL 1738/ULC636-08		

Combustion Air and Vent Pipe Fittings Category III (Horizontal Vent & Direct Vent)						
Туре	Item	Diameter	Min Length	Max Length	Materital	Standards
Direct	Vent	3″	5 ft	65 ft	AL294C Stainless Steel, Aluminum	UL1738, ULC S636
Vent	Air Intake	3″	5 ft	65 ft	Stainless Steel, PVC, CPVC, PP, Aluminum	ANSI/ASTM D2564, ANSI/ASTM F493, UL1738/ULC636-08
Category III	Vent	3″	5 ft	65 ft	AL294C Stainless Steel Aluminum	UL1738, ULC S636

Equivalent Length of Venting Components:
• 5 ft. equivalent for a 3" 90° elbow

- 2½ ft. equivalent for 3" 45° elbow

